Gwinnett, Newton, & Rockdale County Health Departments

COVID-19 Snapshot, data as of 12pm May 4, 2020



Among all Among

Deaths

(N=72)

32 (44%)

40 (55%)

Cases

(N=2,431)

1,122 (46%)

1,270 (52%)

COVID-19

Confirmed

Cases &

Deaths*

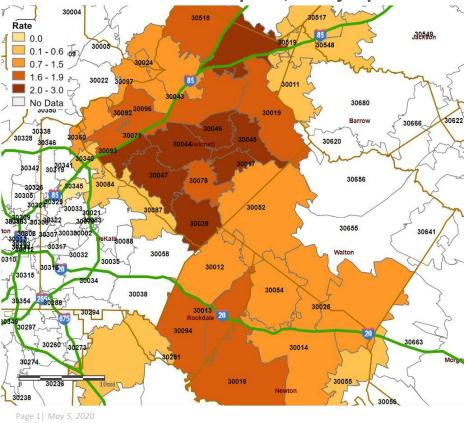
Male

Female

This is an emerging and dynamic situation, therefore our data and recommendations are subject to change. This report provides a snapshot of COVID-19 illnesses and specimen collection operations in response to the COVID-19 pandemic. The purpose of this report is to provide situational awareness to our district partners and community members.

COVID-19 Confirmed Cases & Deaths*	No. Cases	No. Deaths
Total	2,431	72
Gwinnett County	2,022	59
Newton County	214	7
Rockdale County	193	6
Unknown County^	1	0

^{*}Data Source: GA DPH, State Electronic Disease Surveillance System Cases have been assigned to our District, but the County of residence is not selected



_		
1 May 5, 2020	*Data Source: GA DPH, State Electronic Disease Surveillance Sys	
	**Among nationts with underlying conditions information availa	

1,270 (52%)	40 (55%)
39 (1%)	0
637 (26%)	39 (54%)
652 (27%)	24 (33%)
232 (9%)	6 (8%)
910 (37%)	3 (4%)
Among all Cases (N=2,431)	Deaths
48	76
1 - 101	31 - 96
432	60
18%	83%
241	3
673	58
73%	95%
	637 (26%) 652 (27%) 232 (9%) 910 (37%) Among all Cases (N=2,431) 48 1 - 101 432 18%

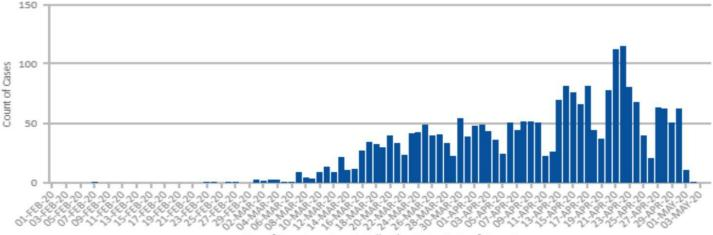
GNR COVID-19 Specimen Point of Collection Sites (SPOCs)

On March 17, 2020, GNR stood up our first specimen collection site (SPOC) in Gwinnett County. Currently, SPOCs operate daily in Gwinnett and on the line between Newton and Rockdale Counties. In addition, large scale collection events (>800) are being operated several times each month. SPOCs continue to offer specimen collection services at no cost to patients meeting GA testing criteria. Specimen collection at SPOC sties is done by appointment only. Appointments can be made by calling 770-513-5631.

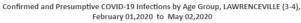
	GNR SPOCs	Georgia*
Positive Test Results	559 (11.2%)	29,011 (15.8%)*
Negative Test Results	4,410 (88.7%)	153,991 (84.1%)*
Pending Results	1178	-
Total Tests	6,150	183,002*

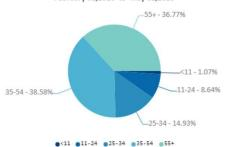
^{*}Data Source: GA DPH, State Electronic Disease Surveillance System

Daily Confirmed and Presumptive COVID-19 Infections, LAWRENCEVILLE (3-4), February 01,2020 to May 04,2020

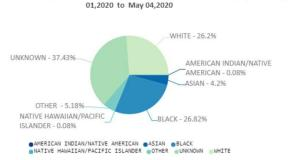


Day of Symptom Onset- Collection Date- Date of Report

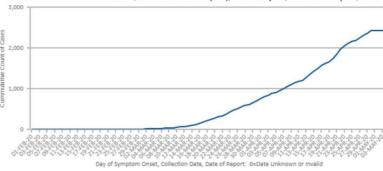




Confirmed and Presumptive COVID-19 Infections by Race, LAWRENCEVILLE (3-4), February



Cummulative COVID-19 Cases, LAWRENCEVILLE (3-4), February 01,2020 to May 04,2020



Cummulative COVID-19 Related Deaths by Day, LAWRENCEVILLE (3-4), February 01,2020 to May 04,2020

